Preconception Interconception Care Symposium

> Postpartum Depression And Domestic Violence

> Robin E. Johnson, MD MPH

Acknowledgement

- ACOG District IX Interconception Care Advisory Panel
- Sub-committee members for DV and Post partum depression
 - Sylvia Guendelman, Ph.D, MSW
 - Kay Johnson,
 - Robin Johnson, MD, MPH
- March of Dimes

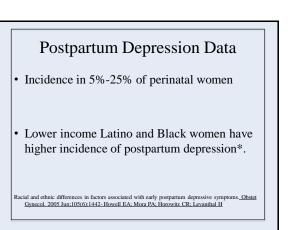
Objective

- Discuss the health impact of postpartum depression and domestic violence on the preconception/interconception health.
- Identify risk factors
- Describe prevalence and demographic data
- · Discuss clinical management
- · Discuss patient management

Postpartum Depression a perinatal mood disorder

- The feeling of loss, hopelessness, anxiety, apathy, worthlessness for a period longer than two to three weeks and interferes with way of life and functioning.
 - Can occur any time within the first year post delivery.
- Distinguished from "postpartum blues" self-limiting and resolved after two to three weeks.





Depression During Pregnancy

Los Angeles Mother and Baby Project Survey Self - Reported Depression during pregnancy by

Race	%
White	23
Latino	44
Black	46
Asian	28
	epartment of Public Health, Maternal, Child and Los Angeles Mommy and Baby Project

Los Angeles	s Mother and Baby Pr depres		d postpartum
Not depressed	A little depressed	Moderately depressed	Very depressed
48%	35%	12%	5%

Health Impact Negatively affects bonding and attachment. Less likely to breastfeed for prolong period of time. Abusive behavior toward the baby. Behavioral and cognitive issues in early childhood and beyond.

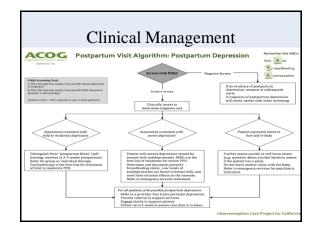
Clinical Management


- Universal Screening at:
 - 2 week (phone call or home visitation)
 - 6 Weeks
 - 6 months
 - 1 year

Clinical Management

Treatment

- Mild and Moderate depression-Group or individual counseling.
 Psycho-therapy first line of treatment.
- -Severe-
 - Medications and psycho-therapy.
 - SSRI first line of treatment





Domestic Violence/Intimate Partner Violence

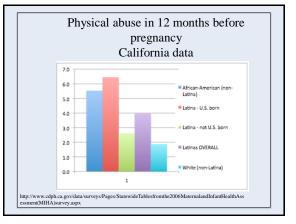
- Domestic Violence- Physical and emotion abuse perpetrated against a women within the context of the intimate relationship.
- 13.6 % of Women experience Intimate partner violence.
- US. Prevalence 4% to 8 % of pregnant women

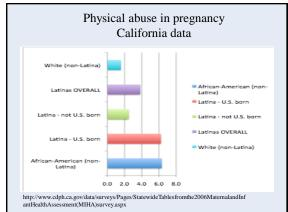
Crosses all racial and socioeconomic lines But there are disparities U. S Department of Justice

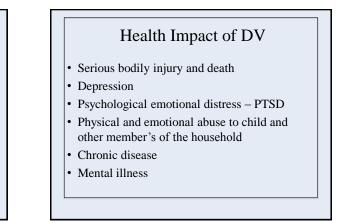
• Black and Native American women have higher rates of intimate partner violence

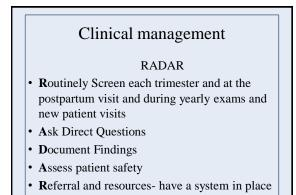
Risk Factors

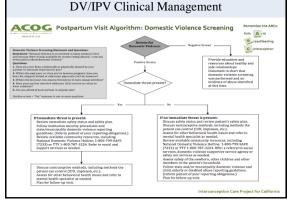
- Young maternal age
- An unintended pregnancy
- Depression
- · Drug and alcohol use
- Late entry or no prenatal care
- STI/HIV +
- · Poor Social Support




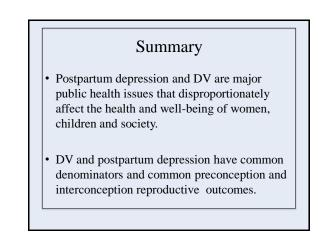












Questions ?